Sales Campaigns



KEY FEATURES

- · Guided 3-step process
- · Intuitive email editor
- · Custom target lists
- · Email templates

KEY BENEFITS

- Browse and select email templates from a grid or carousel view
- Save lists of target campaign recipients
- Select contacts from previous campaigns
- Design email using an intuitive email editor and familiar tools
- Select automated actions to campaign responses
- Easily convert campaign responses to leads
- Track campaign responses by contact on a lead

Oracle Sales Cloud makes it easy to design and manage sales campaigns with simple tools that empower sales reps to target their territory for cross-sales and upsales or new initiatives. A guided process makes it easy to create sales campaigns, define target contact lists and personalize professional email templates using an intuitive email editor. Campaign responses are easy to track and convert to new leads using Oracle Sales Cloud's intuitive interface.

Easy-to-Create Campaigns

Select Contacts

Multiple options make it easy to quickly find and add the right contacts to campaigns.

- Save and use contact lists with multiple fields to accurately target the right people, such as contacts who are key decision makers.
- · Select contacts from previous campaigns.
- Add contacts individually using a simple search tool

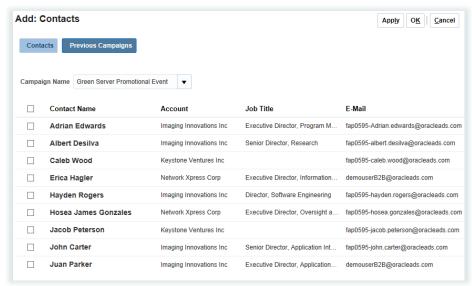


Image 1: Add all or some contacts from a previous campaign.

Design Email

Sales reps can design polished and professional campaign emails using templates supplied by the marketing department.



ORACLE CUSTOMER EXPERIENCE: SALES CLOUD

- Complete: A comprehensive sales solution focused on driving performance and connecting business processes.
- Innovative: Productivity-driven apps offering deep customer insight with the flexibility to adapt and differentiate.
- Proven: Power global sales organizations and leverage recognized industry expertise for secure and scalable global operations.

RELATED PRODUCTS

- Oracle CPQ Cloud
- · Oracle Marketing Cloud
- · Oracle Service Cloud
- · Oracle Commerce Cloud
- · Oracle Incentive Compensation
- · Oracle Social Network Cloud
- Oracle Transactional Business Intelligence Enterprise for CRM Cloud Service

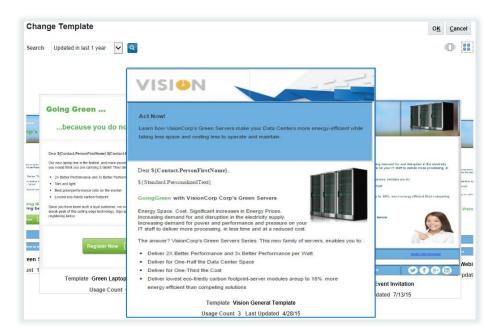


Image 2: Browse and select email templates from previews shown in carousel or grid views.

An intuitive email editor offers familiar tools that sales reps can use to edit and personalize email content.

- · Use standard HTML or source code editing modes.
- Edit content directly or include special fields like name, job title or salutation.
- Add personalized text for all contacts, or just some contacts.
- Include response forms to allow contacts to forward the email, request call back or request more information.
- · Preview and send test email to verify email content.

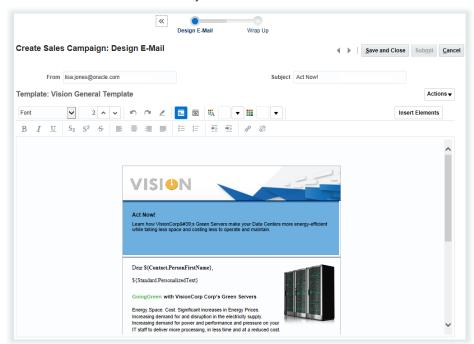


Image 3: The Design Email Step offers familiar email editing tools.

Choose Options

The final step in the process of creating campaigns offers the ability to choose campaign options and specify details.

- · Update the campaign name and description.
- Select follow-up actions for customer responses.
- · Specify the campaign launch date.
- Launch the campaign with one click.

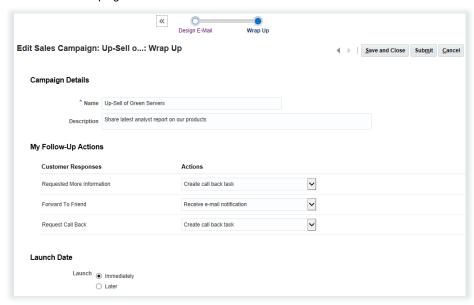


Image 4: The Wrap Up step offers campaign options.

Completed Campaigns

Track the progress and performance of completed campaigns. A graphical view provides a quick summary of the campaign and response status.



Image 5: Track customer responses and follow up with contacts.

Sales reps can view campaign responses and convert the responses to new leads with the click of a button. New leads are then routed to the right sales reps. While working the lead, sales reps can see the response from which the lead originated and can see all other campaign responses from the contact record.



Image 6: The Convert to New Lead button makes it easy to create leads from responses.



CONTACT US

For more information about Sales Campaigns, visit oracle.com or call +1.800.ORACLE1 to speak to an Oracle representative.

CONNECT WITH US







Oracle Applications Blog

Integrated Cloud Applications & Platform Services

Copyright © 2016, Oracle and/or its affiliates. All rights reserved. This document is provided for information purposes only, and the contents hereof are subject to change without notice. This document is not warranted to be error-free, nor subject to any other warranties or conditions, whether expressed orally or implied in law, including implied warranties and conditions of merchantability or fitness for a particular purpose. We specifically disclaim any liability with respect to this document, and no contractual obligations are formed either directly or indirectly by this document. This document may not be reproduced or transmitted in any form or by any means, electronic or mechanical, for any purpose, without our prior written permission.

Oracle and Java are registered trademarks of Oracle and/or its affiliates. Other names may be trademarks of their respective owners.

Intel and Intel Xeon are trademarks or registered trademarks of Intel Corporation. All SPARC trademarks are used under license and are trademarks or registered trademarks of SPARC International, Inc. AMD, Opteron, the AMD logo, and the AMD Opteron logo are trademarks or registered trademarks of Advanced Micro Devices. UNIX is a registered trademark of The Open Group.

